2018-2019 Annual Report

Diller-Odell Public Schools



Striving for Successful 21st Century Learners

PURPOSE OF THIS REPORT

The 2018-2019 Annual Report is submitted to the patrons of Diller-Odell Public Schools in accordance with the accreditation rules set forth by the Nebraska Department of Education. The annual report provides patrons with information regarding our school demographics, student achievement, and financial information. This report highlights some of the challenges and accomplishments in our district.

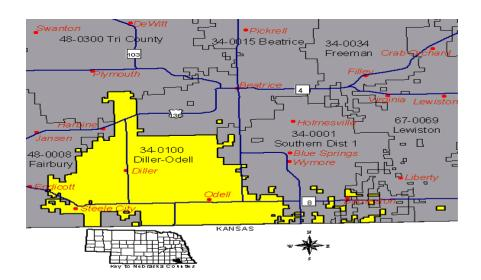
NEBRASKA EDUCATION PROFILE

More information about Diller-Odell Public Schools 2018-2019 academic year can be found on the Nebraska Education Profile at http://nep.education.ne.gov.

- 1) Go to the **Data**, **Policy and Research** option on the drop down menu to the right, then click on **Nebraska Education Profile**.
- 2) Select a School or District.
- 3) Scroll down to Diller-Odell Public Schools in the District Name box.
- 4) Click on DILLER-ODELL PUBLIC SCHOOLS.
- 5) Informational choices are on the top and right tabs of the page.

DESCRIPTION OF THE DISTRICT

Diller-Odell Public Schools is a consolidated district organized on April 2, 2000. The Diller and Odell communities are twelve miles apart and the district covers approximately 170 square miles in southern Gage and Jefferson Counties. Community members are dedicated to a quality education for their children. Twice patrons approved a levy override. Nearly 75% of receipts come from local taxes, and nearly 70% of the budget is appropriated for instructional use.



DILLER-ODELL PUBLIC SCHOOLS

DISTRICT MISSION STATEMENT -

Striving for Successful 21st Century Learners

BOARD OF EDUCATION

Angie Clifford Jill Scheele Adam Engelman Paul Kostal Gary Stohs Toni Landenberger

SCHOOL IMPROVEMENT GOALS

- All students will improve proficiency in reading comprehension.
- All students will improve their writing skills by implementing writing across the curriculum.

BELIEF STATEMENTS

- Students will show responsibility, self-control, and good citizenship, while recognizing and respecting diversity among people and ideas.
- Students will become lifelong learners, positive contributors to society, and problem solvers in an ever-changing world.
- Students will believe in their abilities, recognize their accomplishments, learn from their experiences, and continue to set new goals.
- Students will effectively exhibit cooperation and competitiveness in group settings.

CERTIFIED STAFF

Faculty	Education	Years	
Members	Level	Experience	Position
Mike Meyerle	Ed.S.	29	Superintendent
Matt Mezger	M.A.	14	PK-12 Principal
Rita Becker	M.A.	16	Guidance Counselor
Abigail Kostal	B.A.	4	Preschool
Patty Heble	B.A.	22	Kindergarten Teacher
Jeanne Skidmore	B.A.	30	First Grade Teacher
Janel Hynek	B.A.	23	Second Grade Teacher
Stacy Hennerberg	B.A	27	Third Grade Teacher
Helen Swanson	B.A.	20	Fourth Grade Teacher
Reba Hestermann	M.A.	4	Fifth Grade Teacher
Dylan Hinrichs	B.A.	1	Sixth Grade Teacher
Beth Roelfs	M.A.	23	K-6 Special Education Teacher
Jan Liscom	M.A.	25	K-6 Music Teacher/Reading Specialist
John Denner	B.A.	25	Title Teacher
Tiffany Schoenrock	B.A.	14	5-12 Band/Vocal Teacher
Susan Meyer	B.A.	41	Media Specialist
Chris Schluter	B.A.	8	Health/P.E. Teacher
Amy Coufal	M.A.	19	School Improvement/Technology
Terry Arnold	M.A.	25	7-12 Science Teacher
Devin Garcia	B.A.	6	7-12 Science Teacher
John Mohr	B.A.	22	7-12 Social Studies Teacher
Corinna Vrbka	M.A.	8	7-12 Social Studies Teacher
Eric McMurray	B.A.	29	7-12 Mathematics Teacher/AD
Marilyn Hein	M.A.	19	7-12 Mathematics Teacher
Jacki Smith	B.A.	19	7-12 Special Education Teacher
Pam O'Neil	M.A.	6	9-12 English Teacher
Justin Larsen	B.A.	13	7-8 English Teacher
Cathie Klecan	B.A.	29	K-12 Art Teacher
Katie Husman	B.A.	3	Agriculture Education Teacher
Lisa Bohling	B.A.	34	7-12 Business Teacher

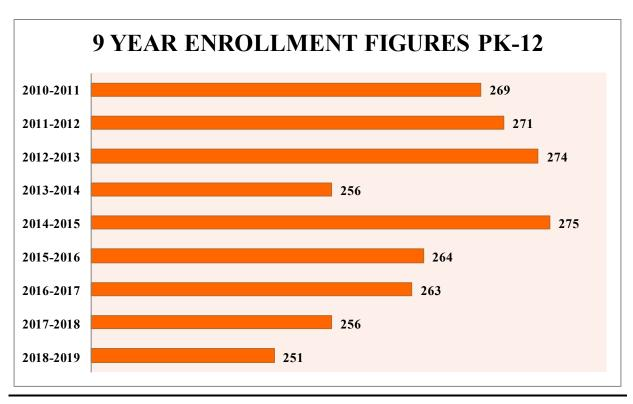
Abbreviation	Degree			
B.A.	Bachelor's Degree			
M.A.	Master's Degree			
Ed.S.	Education Specialist			
Ed.D.	Doctor of Education			

CLASSIFIED STAFF

Faculty Members	Position			
Andrea Humphreys	Clerical Staff			
Renee Hroch	Clerical Staff			
Dawn Ebeling	Clerical Staff			
Susan Lawton	Paraprofessional			
Marica Duerksen	Paraprofessional			
Cindy Stohs	Paraprofessional			
Hannah Oberembt	Paraprofessional			
Kristie Sutton	Paraprofessional			
Kaylie Snyder	Paraprofessional			
Dallas Stohs	Custodian			
Joyce Kostal	Custodian			
Keith Craig	Custodian			
Ronda Duis	Cook			
Phyllis Leseberg	Cook			
Jennifer Wendland	Cook			
Carolyn Vitosh	Cook			
George Rempel	Bus Driver			
Marlene Wolken	Bus Driver			
Bill Behrends	Bus Driver			
Rick Wallinger	Bus Driver			
Carol Clark	Bus Driver			
Marlys Koch	School Nurse			

ENROLLMENT FIGURES

Compiled on October 22, 2018						
Grade	Male	Female	Total			
PK	8	6	14			
K	9	12	21			
1	8	7	15			
2	9	11	20			
3	3	11	14			
4	11	8	19			
5	7	10	17			
6	10	10	20			
Elementary School	65	75	140			
7	14	9	23			
8	8	5	13			
9	8	10	18			
10	7	5	12			
11	5	14	19			
12	13	13	26			
Jr./Sr. High School	55	56	111			
District	120	131	251			

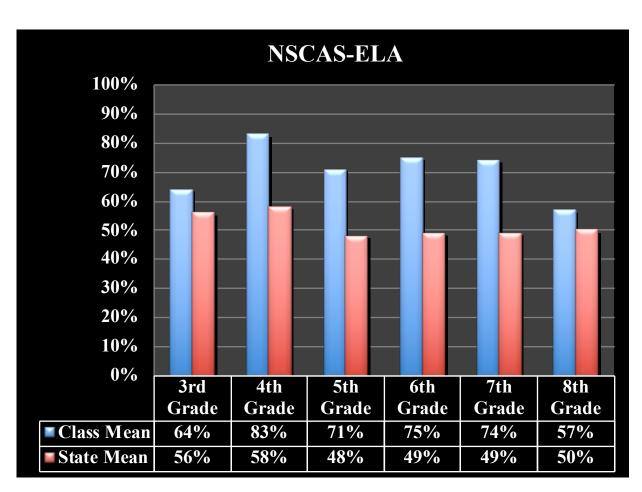


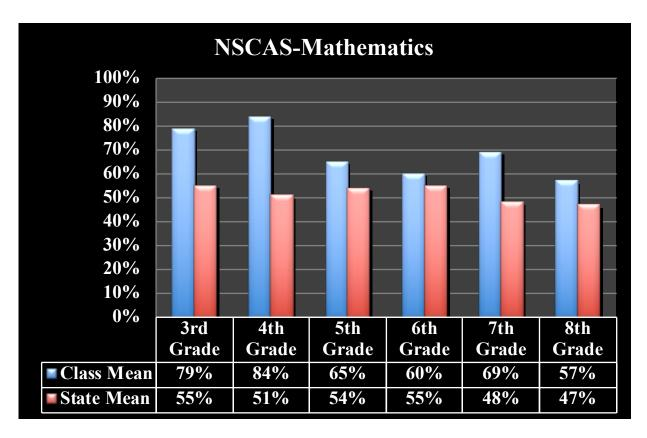
NEBRASKA STUDENT-CENTERED ASSESSMENT SYSTEM (NSCAS)

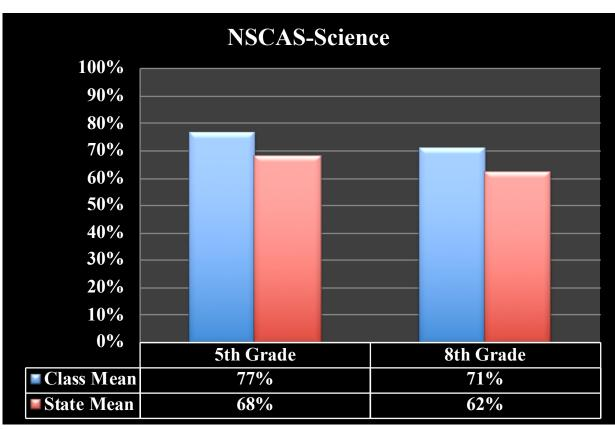
The Nebraska Student-Centered Assessment System (NSCAS) is the new statewide assessment system, which follows Nebraska's initiatives to prepare students for success in postsecondary education, career and civic life. NSCAS General assessments are given in English Language Arts (ELA) and Mathematics annually in grades 3-8 and in Science annually in grades 5 and 8. Beginning in 2017, the new accountability measure adopted by the Nebraska Department of Education for all third year cohort students was the ACT. All third year cohort students (typically juniors) at Diller-Odell began taking the ACT in 2017.

NEBRASKA STUDENT-CENTERED ASSESSMENT SYSTEM (NSCAS)

Percent Proficient by Grade/Subject Area (Class Mean) 2018-2019 Academic Year







NSCAS AMERICAN COLLEGE TESTING (ACT)

Longitudinal ACT Data

		2012	2013	2014*	2015	2016*	2017	2018	2019
English	District	23.5	23.2	24.9	19.5	26.0	18.8	21.6	21.7
	State	21.8	21.1	21.3	21.1	20.9	18.4	18.4	18.4
Mathematics	District	23.0	24.2	24.4	21.7	25.4	21.6	22.0	23.9
	State	21.7	21.1	21.1	21.0	20.8	19.4	19.3	19.3
Reading	District	22.1	20.7	23.1	20.8	25.5	18.6	20.5	21.7
	State	22.3	21.8	22.0	21.9	21.8	19.5	19.5	19.5
Science	District	22.2	22.8	22.7	22.2	26.0	20.7	22.2	21.1
	State	21.9	21.5	21.7	21.6	21.5	19.5	19.7	19.5
Composite	District	22.8	22.9	23.7	21.2	25.9	20.0	21.8	22.1
	State	22.0	21.5	21.7	21.5	21.4	19.3	19.4	19.3

^{*} indicates fewer than 10 students were reported in a group.

2018-2019 BUDGET INFORMATION

Diller-Odell Public Schools continues to have one of the lowest mill levies in the state of Nebraska, while operating a fiscally responsible budget with next to no state aid. The Diller-Odell Public Schools tax requirement for the 2018-2019 school year was \$4,376,472. The 2018 valuation of \$643,748,687 decreased \$345,626 over the 2017 valuation of \$644,094,313.

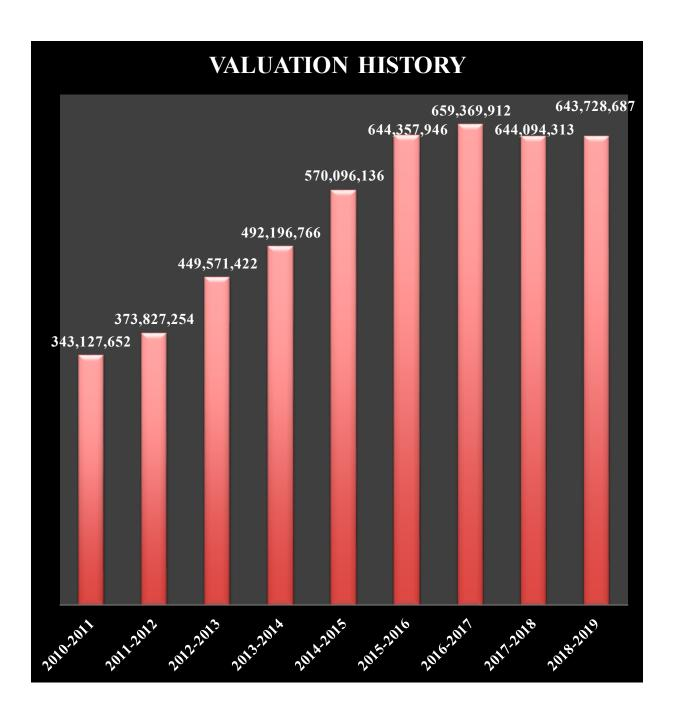
LEVY COMPARISON INFORMATION

	2010- 2011	2011- 2012	2012- 2013	2013- 2014	2014- 2015	2015- 2016	2016- 2017	2017- 2018	2018- 2019
General	.7863	.7835	.6875	.6856	.6149	.5707	.5662	.5785	.5621
Special Building	.0022	.0020	.0674	.0640	.0797	.0705	.0597	.0611	.1176
Total	.7885	.7856	.7549	.7496	.6946	.6412	.6259	.6396	.6797

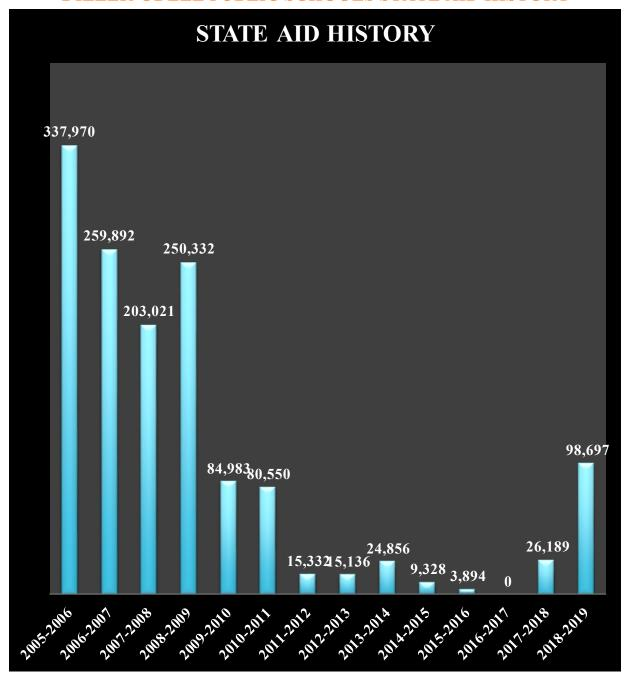


2018 VALUATIONS

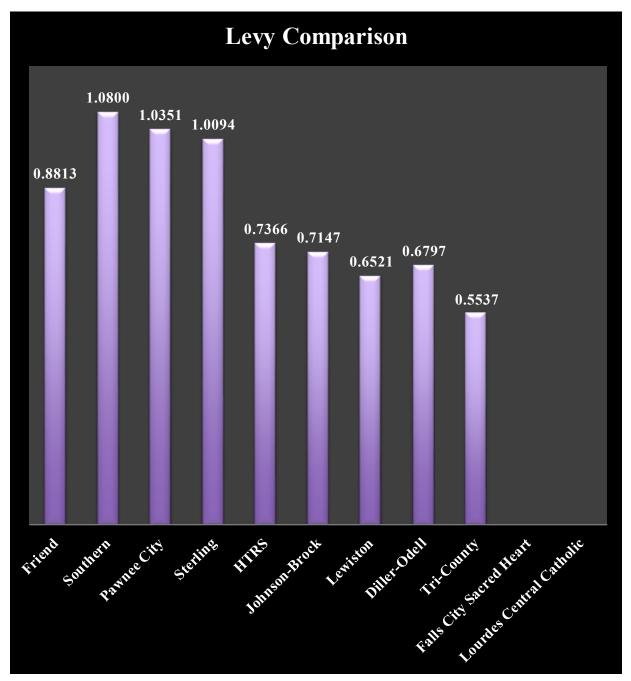
County	2018
Gage County	\$354,842,080
Jefferson County	\$288,252,917
Pawnee County	\$653,690
Total	\$643,748,687



DILLER-ODELL PUBLIC SCHOOLS STATE AID HISTORY



PIONEER CONFERENCE LEVY COMPARISON

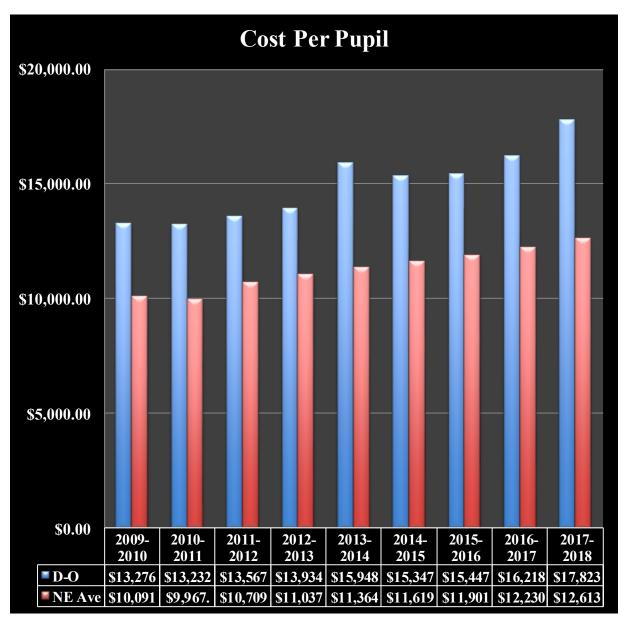


*Please Note: Falls City Sacred Heart and Lourdes Central Catholic are parochial schools (Parochial schools require students/families to pay tuition to receive a formal education).

PIONEER CONFERENCE VALUATIONS

Friend	Southern	PC	Sterling	HTRS
\$464,462,373	\$400,439,028	\$320,605,627	\$309,898,129	\$824,019,545
JB	Lewiston	DO	TC	
\$452,526,699	\$438,634,664	\$643,748,687	\$918,973,091	

COST PER PUPIL BY AVERAGE DAILY MEMBERSHIP (ADM)



^{*}Please Note: The 2018-2019 cost per pupil by average daily membership and the state average is not available at this time.

Please feel free to contact me with any questions that you might have regarding the 2018-2019 Annual Report.

Mike Meyerle Superintendent